

ArmylgnitED Student Information Packet

This information packet is designed to help guide you through the <u>ArmyIgnitED</u> process, inform you of the steps that may be required to receive Tuition Assistance and provide a resource to assist in successfully completing your academic endeavors.

2025 Edition





Welcome to the Military Assistance Office at American Public University System! Our office services students who are utilizing military Tuition Assistance benefits at both American Military University (AMU) and American Public University (APU). We look forward to assisting you to accomplish your academic endeavors. The following helpful information will assist you when using the ArmyIgnitED portal for TA and how to apply for benefits. There are three distinct departments you may be working with when using the ArmyIgnitED Portal.

APUS Military Assistance Team

Our Military Assistance Department is here to assist you with your military Tuition Assistance benefits. Our team of Military Assistance Specialists will assist you to utilize your military Tuition Assistance benefit through the ArmyIgnitED portal. To contact our Military Assistance staff, please see the information below.

Website: AMU Students | APU Students

Email: TA@apus.edu

Phone: 877-755-2787 extension 3830

Fax: 866-755-8763

Mail: APUS

Attn: Military Assistance Office

303 West 3rd Avenue Ranson, WV 25438

APUS Military Registrations Team

Our Military Registrations Department will assist you with your Education Path, registering for courses, and submitting your course grades and conferral information to the Army. To contact our Military Registrations staff, please see the information below.

Website: AMU Students | APU Students

Email: Military@apus.edu

Phone: 877-755-2787 extension 2075

APUS Military Outreach Team

We have university representatives at military installations throughout the country. These military education senior managers have a deep understanding of your world and stand ready to discuss your academic and career goals. To contact our Military Registrations staff, please see the information below.

Website: AMU Students | APU Students

Find a Military Outreach Manager in your Area: https://www.amu.apus.edu/rep

Things to Know Before Getting Started

- Army soldiers may access ArmyIgnitED using the following link: https://www.armyignited.army.mil/
- All soldiers <u>must</u> create a new ArmyIgnitED login ID to request TA.
- Soldiers should add their AMU Student ID to ArmyIgnitED profile so that information can be easily discovered.
- A Common Access Card (CAC) is required to log into the ArmyIgnitED Portal.
- Please use Chrome, Edge, or Firefox. Of note, you may experience issues accessing the portal from a government computer.
- An Evaluated Degree Plan (EDP) is required to be uploaded to ArmyIgnitED. You may access your EDP from your AMU
 Academic Plan or by selecting the "Register Now" button. At the top of your Academic Plan, please find the Download
 Degree Plan link and save this document to upload to ArmyIgnitED. Once your Army Education Counselor has
 approved your Education Path, you will be able to request Tuition Assistance (TA) for courses outlined on your EDP.
 - Please Note: Your Transfer Credit Evaluation (TCE) should be completed prior to uploading your EDP.
- All requests for Tuition Assistance must be made in ArmyIgnitED no earlier than 60 days and no later than 7 days before the course start date.
 - Approvals for TA may be processed within 7 days of the course start, but your request to use TA for the course must be in place in ArmyIgnitED 7 days prior to the course start.
 - o Please be sure to enroll at AMU in the course you wish to request TA prior to **7 days** before the course start.
 - Army students will be prevented from selecting TA as a payment option if attempting to register less than 7 days prior to a course start date.
- Students enrolled in a **Courses for Transfer** program: Soldiers will need to create a Special Program path if you are enrolling in courses to fulfill IPAP or AMEDD requirements. Your IPAP or AMEDD documentation will need to be uploaded in place of an Evaluated Degree Plan. TAR's will be approved so long as you do not change home schools.
- Army Tuition Assistance is capped at 16 credit hours or \$4,000 per Fiscal Year (1 October 30 September).
- AMU invoices the Army 9 weeks after the course start date.
- Approved Military Tuition Assistance does not constitute a payment being received; TA approvals are only a promise for the Army to pay. The Army will not pay fiscal funds to a university until after they have been invoiced. Upon receipt of an invoice, the service branch can take 30 90 days to perform payment of fiscal funds to a university.
- All changes to course enrollments (Drops or Withdrawals) must occur within your AMU eCampus.
- Students must indicate that they are a current active member of the US Military and are serving in the US Army (Active Duty, National Guard, or Reservist) in their student profile for AMU.
- Once your TA has been approved by your Army Education Counselor, the TA request (TAR) will be electronically submitted to AMU. Your TA request will be automatically processed at AMU. If you have completed the TAR electronically, you will not need to submit a TA document to AMU.
- Your official grade report will be accessible from the eCampus after your grade(s) post.
- Soldiers should review the "Explore My Options" section on the ArmyIgnitED dashboard to search degree programs, academic institutions, and explore careers using the Career Path Decide tool.

Reference Links:

Step One: Create ArmyIgnitED Account

Step Two: Create an Education Goal

Step Three: Create ArmyIgnitED TA Request (TAR)
Step Four: Review ArmyIgnitED TA Requests (TAR)

Accessing the ArmylgnitED HelpDesk

Drop and Withdrawal Information

FAQ's

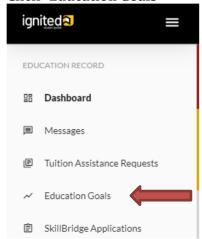
Step One: Create an ArmylgnitED Student User Account

The first step to using the ArmyIgnitED portal is to establish an <u>ArmyIgnitED</u> student account. Before your start, you must have access to your military email, a CAC Card Reader, and reliable internet. If you do not have access to your military email and/or reliable internet, you may have difficulty creating your ArmyIgnitED User Account. Once you have an account established, you will need to create an education goal.

Step Two: Create an Education Goal

After creating an <u>ArmyIgnitED</u> account, it is time to set up an education goal. Your Education Goal should be your <u>current</u> degree goal with AMU. Please select your current degree level goal, your institution name (American Military University), and the degree program you are currently attending. All the degree programs for AMU have been uploaded into the ArmyIgnitED portal, so please select only the program that you are currently enrolled. Prior to completing this step, please ensure that you have downloaded and saved a copy of your AMU Degree Plan document, as you will need to upload this in this step. Please refer to the screenshots below regarding Creating an Education Goal. **Please Note:** Your Transfer Credit Evaluation (TCE) should be completed prior to uploading your EDP.

Click "Education Goals"



Click "Create New Goal"



Create a New Goal

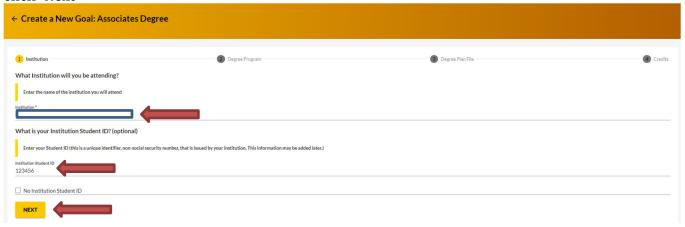
First, Choose an Education Goal

Associates Degree Bachelors Degree

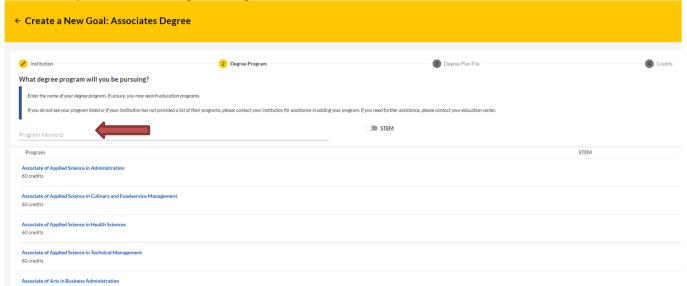
Masters Degree N/A

Please Note: If the desired education goal is listed as N/A, you must have this goal updated by an Army Education Counselor

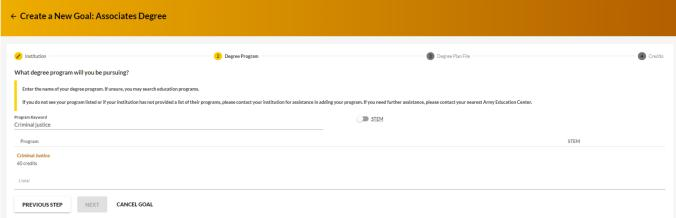
Complete American Military University for "Institution" and "Institution Student ID (AMU Student ID)" then click "Next"



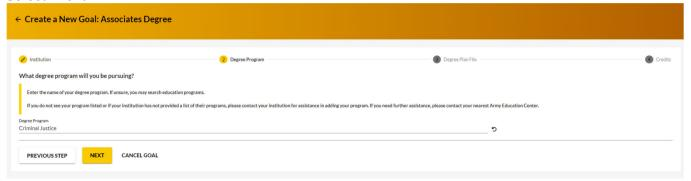
Search for your Current Degree Program



Select your Current Degree Program

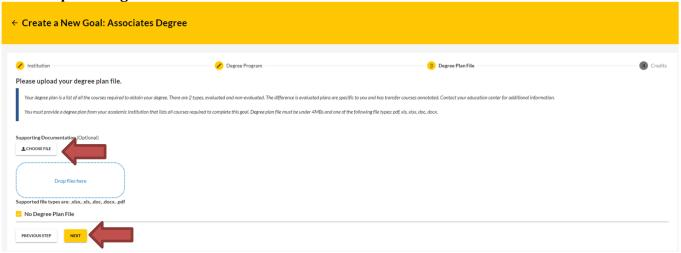


Select "Next"



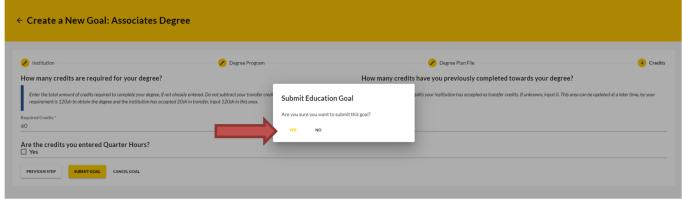
Now you are all set to upload your Degree Plan from your AMU Academic Plan.

Select "Upload Degree Plan" and select "Next"

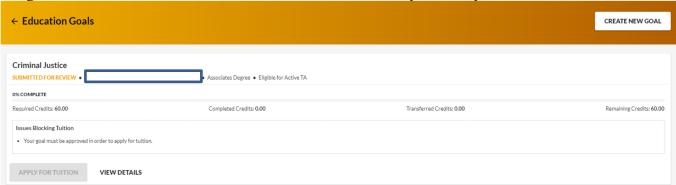


Please Note: You can only upload an Evaluated Degree Plan (EDP) during the Education Goal creation. After completing 2 courses, the EDP will be required before you can continue to request TA. If you are experiencing issues with uploading the EDP or if you wait to upload the EDP, you will need to contact your Army Education Counselor for further assistance.

Fill in requested information, if applicable, and "Submit Education Goal"



Congratulations! Your Education Goal has been submitted to your Army Education Counselor for review.



Step Three: Create an ArmylgnitED Tuition Assistance Request

Once your Education Goal has been approved by the Army Education Counselor, it is time to create a Tuition Assistance Request (TAR)! Please note, when you enroll in a course with AMU that you would like to use TA funding to cover, you must select Military TA as the primary payment type. Please be sure to complete your registration for the course at AMU prior to submitting a TAR, as the registration confirmation page for your course(s) will contain all the necessary information you will need to successfully complete a TAR. Please note, only courses that are within the 60-day TA request window will be eligible to request TA. Please remember to return to ArmyIgnitED once you are within this window to complete your TA request. **Please Note:** if more than 6 semester hours are requested on the same TAR, the request will require Army Education Counselor approval.

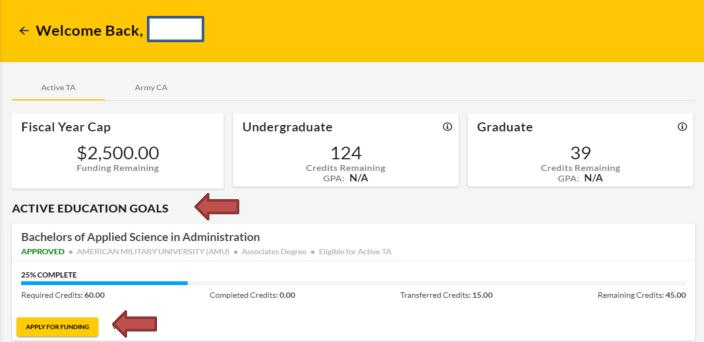
As a reminder, your military status on your student profile at AMU must indicate that you are a current US Military member, and your branch of service must reflect US Army to seamlessly process your TAR.

Important Notes:

- Submitting a Tuition Assistance request does not enroll you in the course. You must register for the course at AMU.
- Soldiers must apply for tuition assistance (TA) in the system 60 to 7 days prior to the class start date.
- All TA must be approved 7 days prior to the start date of the course.
- Soldiers will be solely responsible for all tuition costs without TA approval.
- A Soldier may pre-register for a course to secure a slot.
- TA is approved on a course-by-course basis and only for the specific course(s) and class dates that a Soldier requests.
- If the Army has not approved the funding, then the Soldier will be solely responsible for all tuition costs.

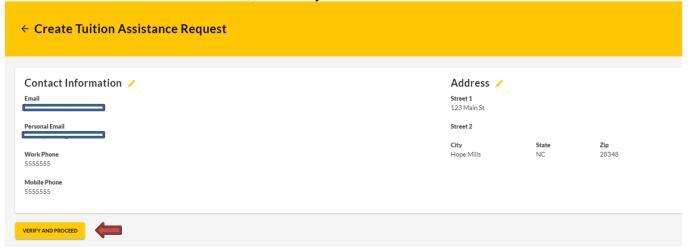
After your TA approval is submitted to AMU, the TA will be reviewed, and course access granted if there are no further issues with the TA request. Please note, all TA requests must be submitted for approval in ArmylgnitED at least **7 days** prior to the course start date. The deadline for AMU to receive and process your TA Authorization will be the Friday of your course start week at 4:30 PM EST. Below are some screenshots from the system that shows the progress of enrollments in ArmylgnitED.

From your <u>ArmyIgnitED</u> Dashboard, locate "Active Education Goals" and then select "Apply for Funding":

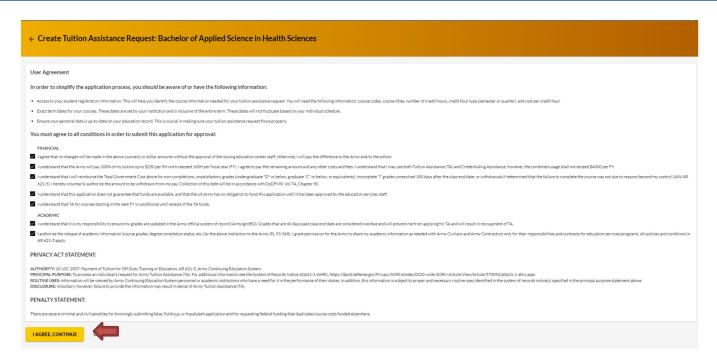


Verify "Contact Information":

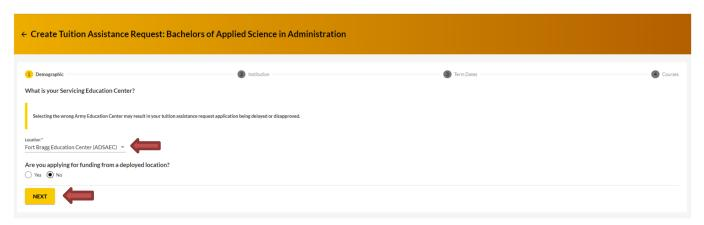
- If information needs to be updated, select 'yellow pencil icon' next to the designated area.
- If all information is correct, click 'Verify and Proceed'



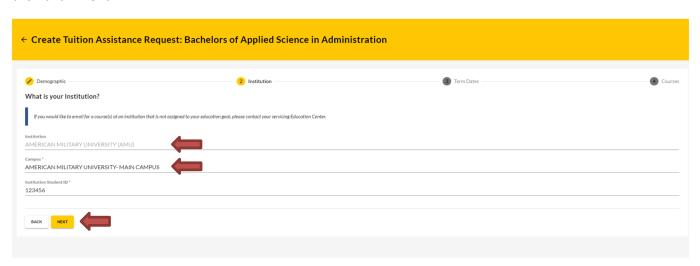
Acknowledge the 'User Agreement' – Read fully, check ALL boxes to agree to the conditions and then click 'I Agree Continue':



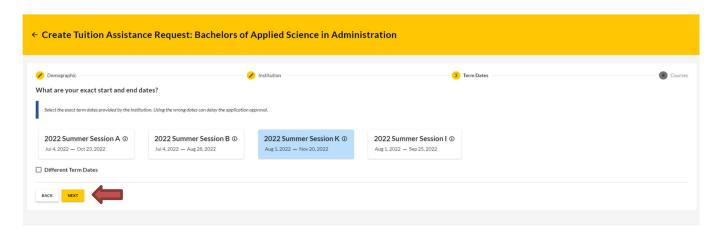
Verify current 'Education Center', identify if 'Deployed' then select 'Next':



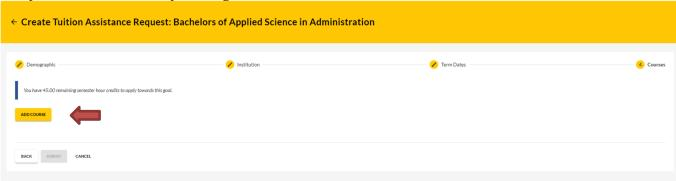
Verify 'Education Institution' is correct; ensure correct 'Campus' is selected; input 'Institutional Student ID' then click 'Next':



Select correct 'Start and End Dates': Please Note: please refer to your Registration Confirmation Page to ensure that you are selecting the dates of the correct term. Both 8- and 16-week courses have the same course start date. You must select the term dates of your actual course registration in order to be granted course access. If incorrect course dates are selected, you will need to resubmit a request for approval.

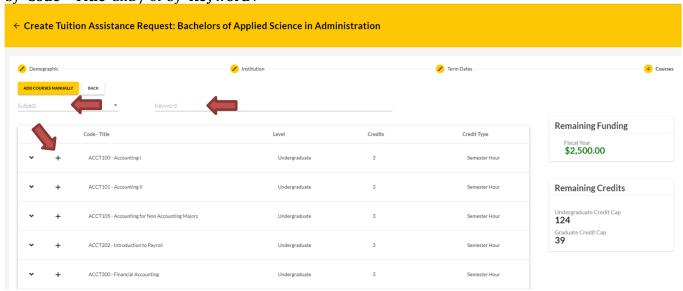


Add your enrolled course by clicking on 'Add Course':



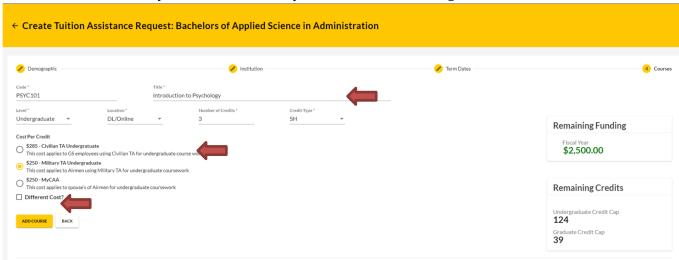
Select your desired course by clicking on the '+':

AMU has uploaded courses into ArmyIgnitED. The courses will be displayed on your screen. Courses can be filtered by 'Code – Title' and / or by 'Keyword'.

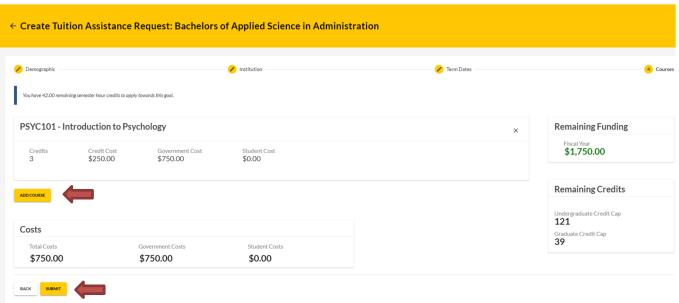


Input ALL course information. Ensure that the course information matches your institution. Then click 'Add Course':

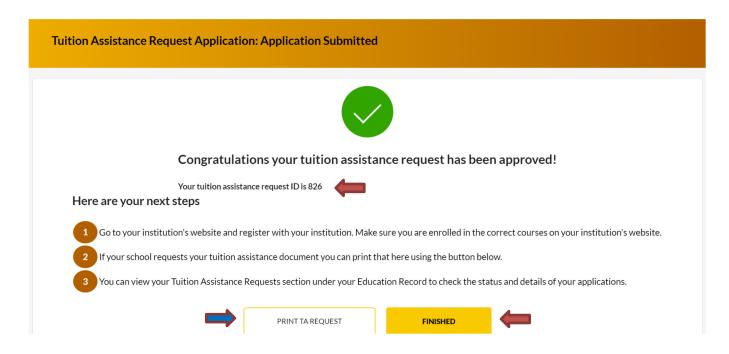
Please Note: The Military TA rate should always be selected when using TA.



Click **'Submit'**. **DO NOT** select "Add Course". You should submit a separate TAR for each course you are enrolled in.



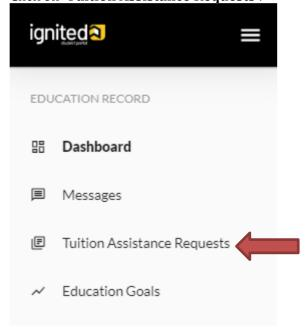
You will then receive a confirmation that your TA request has been submitted. Please note your **'TA Request ID'** and click **'Finish'**: (Note: you have the option to 'Print TA Request' for your own reference. AMU will receive the approved TAR electronically.)

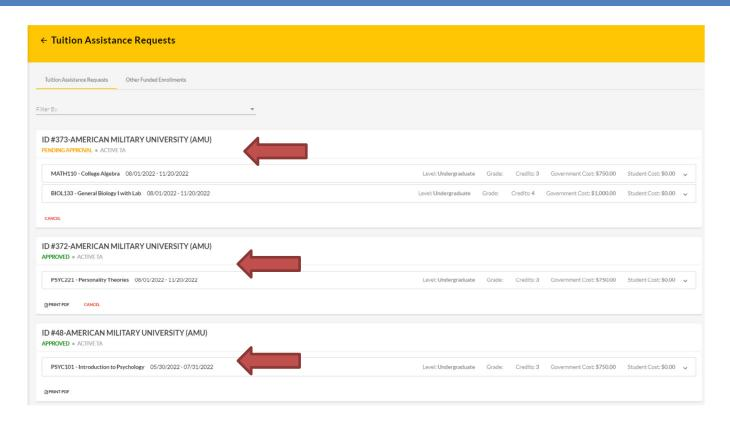


Step Four: Viewing an ArmylgnitED Tuition Assistance Request

Once TA Request has been submitted for review, you can check on the status of your TA Requests in the ArmylgnitED Portal. Please review the following steps to access your submitted TAR's.

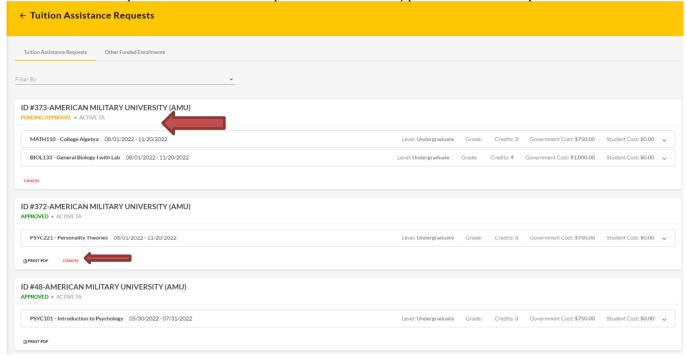
Click on 'Tuition Assistance Requests':



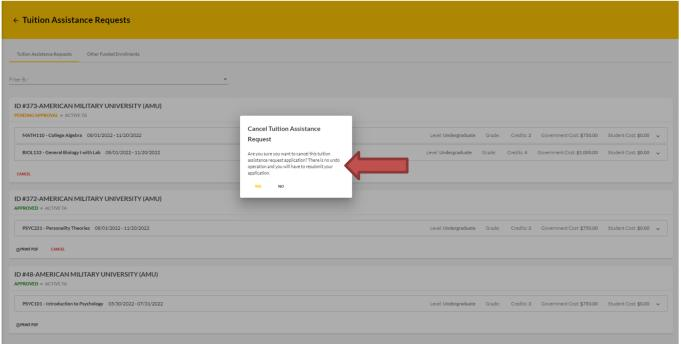


If TA has been approved, then **'APPROVED'** will be listed under the course. If TA is still in a pending status, then **'PENDING APPROVAL'** will be listed under the course.

You also have the option to 'cancel' TA Request as well as view/print PDF of TA Request Form:



IF 'CANCEL' is selected:



Please Note: Once 'YES' is selected, the operation CANNOT be undone. A resubmission would need to be completed.

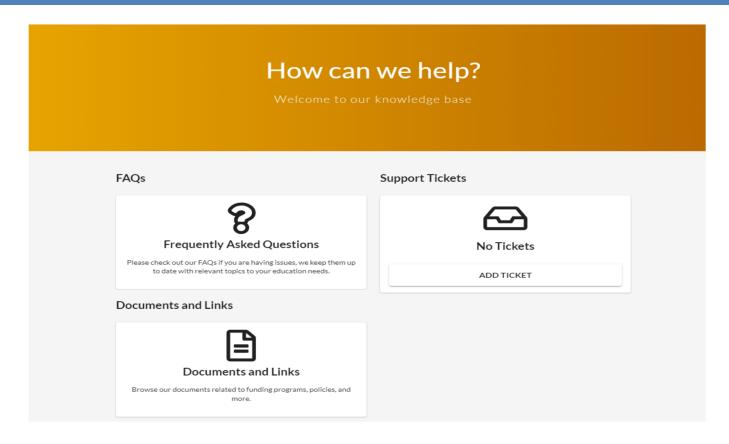
Help with the TAR process: HelpDesk Information Hub

If you need assistance using the system to submit TA Requests in the <u>ArmyIgnitED</u> Portal, please review the following information.

Click '?' at right side of screen:



Select the appropriate area for which you require assistance:



FAQs:

• Type in the description for what you are searching:



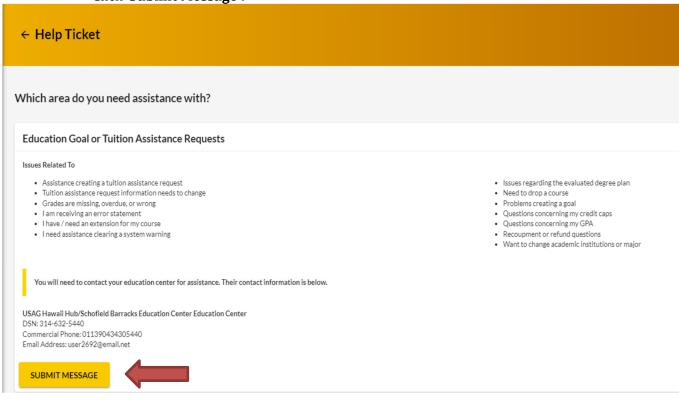
Support Tickets:

Scroll through the different categories to ensure that your question / concern gets submitted in the correct category

- Education Goal or Tuition Assistance Requests
- Credentialing Assistance
- Personal Data
- Institutions
- Submit a Complaint Against an Institution
- Technical Issues

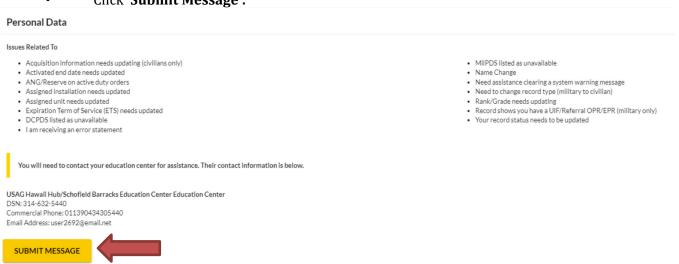
Education Goal or Tuition Assistance Requests:

Click 'Submit Message':

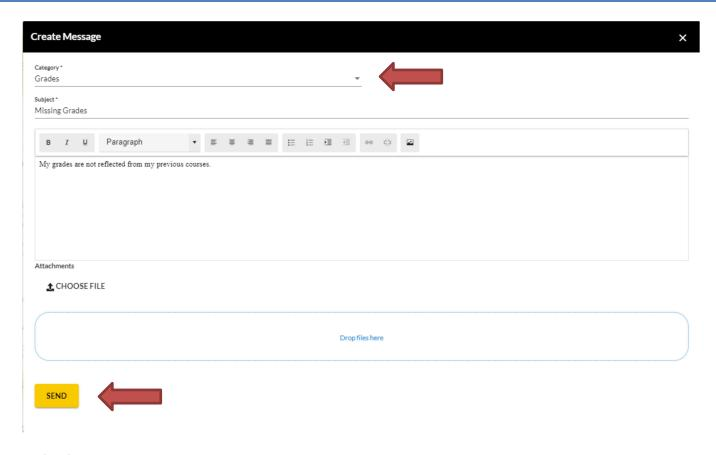


Personal Data:

Click 'Submit Message':



Click 'Submit Message' -> select the appropriate 'Category' -> type the 'Subject' -> type the message into the body of the message -> upload any documents (if applicable) -> click 'Send':



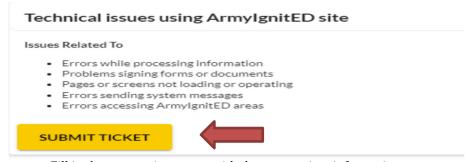
Institutions:

 Reach out to your Educational Institution directly for ANY questions pertaining to the items listed below:



Technical Issues:

Click 'Submit Ticket':

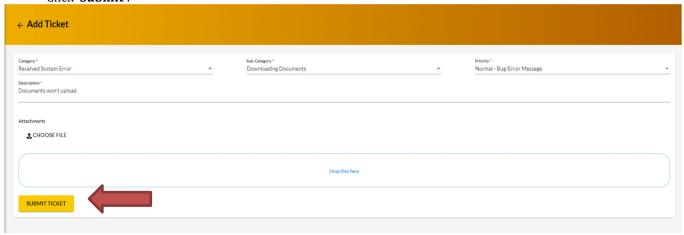


Fill in the appropriate areas with the appropriate information:

- Category
- Sub-Category
- Priority

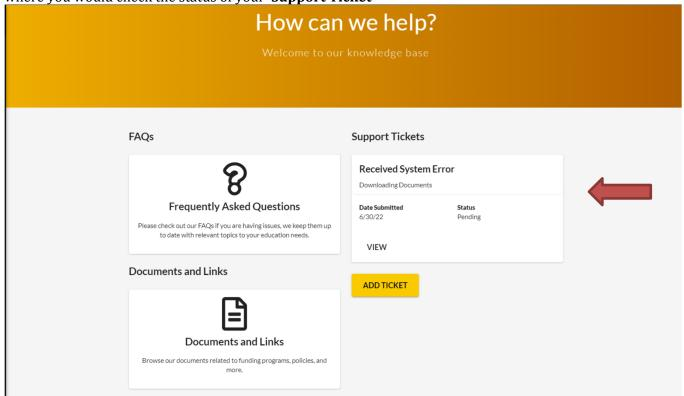
- Description
- Attachments (if applicable)

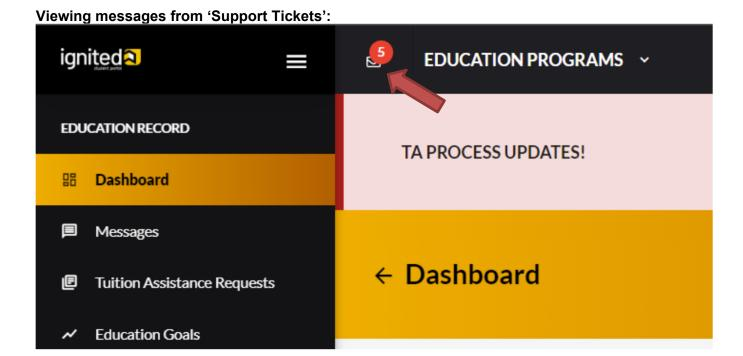
Click 'Submit':



Viewing 'HelpDesk Tickets':

Going back to the main 'HelpDesk' section, if a 'Support Ticket' was submitted, the 'ticket' will reflect. This is where you would check the status of your 'Support Ticket'





NOTE THE FOLLOWING:

- != the reply from the Education Counselor has placed a 'FLAGGED' notification on the message and replies are allowed

Withdrawing ArmylgnitED Tuition Assistance Request

Please note: When dropping or withdrawing from a course, AMU is the system of record for ensuring our course is dropped or withdrawn on a specific date. All course changes will need to occur from within the AMU eCampus homepage. A 100% refund will be issued for all tuition and fees (less a late registration fee) for courses dropped prior to the end of week one.

When you drop a course in your AMU eCampus before the end of week one, we will report the drop to the Army. If all courses on the TAR are dropped, then the drop will be reported to the Army approximately 4 weeks after the start date. If you requested TA for multiple courses on the same TAR, we may not be able to report the drop until the invoicing cycle, which will delay funds from being re-allocated for future use.

Refunds After Week One

Refunds for academic credit courses are based on the weekly schedule of your course session. You should use the tables below to find your potential refund amount based on the session length of your course and in which week of the course session you submitted your online withdrawal request form.

Students should allow 30 days for the processing of tuition refunds. Depending on the original payment method, refunds may not be issued if there is a past due balance on the account. In some cases, credits may instead be applied to the open balance.

Military Tuition Assistance Tuition Refund Policy: 16-Week Courses

Withdrawal Request Date	Tuition Refund Percentage
Before or During Weeks 1 and 2	100%
During Weeks 3 and 4	75%
During Weeks 5 through 8	50%
During Weeks 9 through 10	40%
During Weeks 11through 16	No Refund

Military Tuition Assistance Tuition Refund Policy: 8-Week Courses

Withdrawal Request Date	Tuition Refund Percentage
Before or During Week 1	100%
During Week 2	75%
During Weeks 3 and 4	50%
During Week 5	40%
During Weeks 6 through 8	No Refund

The Department of Defense requires the University to return any unearned Military Tuition Assistance (TA) funds to the Department should a service member withdraw from a course that was paid for using TA. If a service member withdraws from any course on or before the 60% completion date (during week 5 for an 8-week course and during week 9/10 for a 16-week course), a prorated refund will be issued back to the Department for the TA funds that were provided. The schedules above determine the prorated amount of TA funds refunded to the Department based on the date of service member's withdrawal from a course. For example, if a service member withdraws from a course at the 60% mark (during week 5 for an 8-week course and during week 9/10 for a 16-week course), 40% of TA funds used for the course will be returned to the Department. In instances when a service member stops attending due to a documented military service obligation, the University will work with the affected service member to identify solutions that may not result in a student debt to the University for the portion of TA funds returned to the Department.

Frequently Asked Ouestions

1. What is ArmylgnitED?

a. The Army's education platform through which the student selects and uploads their education goal and degree plan and requests financial assistance. This will be the platform for which Army students will select TA (tuition assistance).

2. Does an Army student have to have an account in ArmyIgnitED?

a. Yes. Students must create an account following the set-up instructions provided in this document.

3. Where can students go to create an account in ArmylgnitED?

a. https://www.armyignited.army.mil/

4. What email address should soldier's use?

a. Soldiers should use their .mil email address per the Army training guides. The system will send an email, and Soldier's must confirm to finalize the account creation. Soldiers should follow the instructions in the email to complete the account creation.

5. What if I had an account in ArmylgnitED 1.0; do I have to create an account in the new ArmylgnitED?

a. Yes, every soldier must create a new account in ArmyIgnitED user. A specific user ID will be assigned to all students, which will be different than the previous ID.

6. Does a soldier have to select AMU in ArmyIgnitED as their home school?

a. After a student creates their account in ArmyIgnitED, they must create an education goal, and within that process, they will need to identify American Military University (AMU) as their home school.

7. What is the education goal?

a. This how soldiers identify their educational goals by selecting their academic program, education institution, updating their personal information and contact information. Please note, you will need to download a copy of your Degree Plan document from your My Academic Plan page in your AMU eCampus. This form will need to be uploaded to ArmyIgnitED.

8. How does the soldier information get from ArmyIgnitED to AMU?

a. Once a student's education goal is approved, students will then be able to request TA for courses. The Army will send TA approval information to AMU daily, which will be reviewed and processed.

9. Does a soldier register for their courses in ArmyIgnitED?

a. No, soldier's will only register for courses in their AMU eCampus.

10. When can a soldier register?

a. New students can register for up to 6sh after they are admitted; they will need an approved education goal and an Evaluated Degree Plan (EDP) on file before they can register for more courses. Existing students can register once their EDP file is in ArmyIgnitED.

11. How will a soldier drop or withdrawal from a course?

a. Soldier's will submit the drop or withdrawal form in their AMU eCampus.

12. How will a soldier's grades be reported?

a. A grade file will be sent from AMU to the Army, and the students on the file will have their grades updated.

13. What if a soldier has a grade changed? How will that be reported?

a. Grade changes will be updated by the Military Registrations team. Please email <u>military@apus.edu</u> if your course end grade is changed on your AMU account so that the Military Registrations team can update your final grade on your ArmyIgnitED account.

14. What if a soldier is on a course extension? How will that be reported?

a. Soldiers on extension will be reported on the grade file. After that, the Military Registrations team will update "I" grades weekly.

15. If a soldier is new to AMU and ArmylgnitED, which account should be completed first?

a. It is recommended that the soldier start at AMU because your AMU school ID # is needed to complete your ArmyIgnitED account, your AMU should be completed first.

16. Am I required to complete the ArmyIgnitED 101 training?

a. Different components (Active Duty, Reserve, National Guard) will have different training requirements for the ArmyIgnitED 101 training. It will not be the same training across the board. Students with questions about this requirement will need to reach out to their base education center or ESO.